



Cryogen-free cryostat with sample changer for fast automatic data collection

M. Resag, MLZ J. Peters, MLZ H. Kolb, MLZ



Motivation

Improvement of the sample exchange process:

Shorter exchange time

Automatisation of the exchange process

• Two separate ideas:

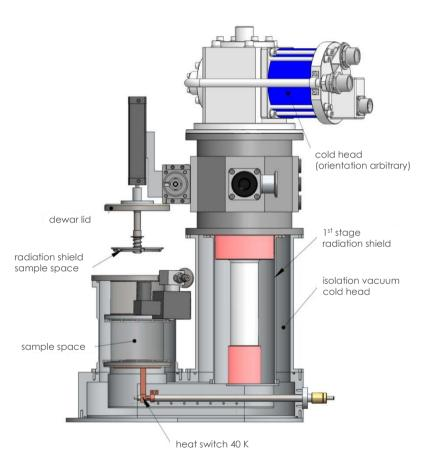
Precooled samples (ILL)

Compact cryostat: Minimised cold mass (MLZ)




Last time

- Separate sample space vacuum and cold head isolation vacuum
- Minimised cold mass
- Remote controlled reload
- Standardised sample holder
- Sample in exchange gas via sample container





Last time



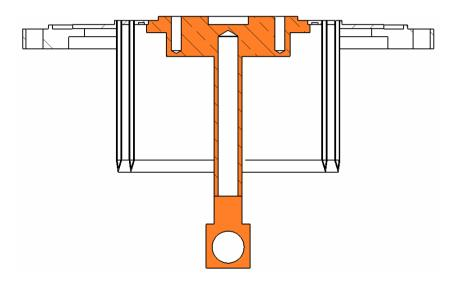


Last time

First sample holder



New sample holder



Length = 75 mm

Length = 150 mm



Now

First sample holder



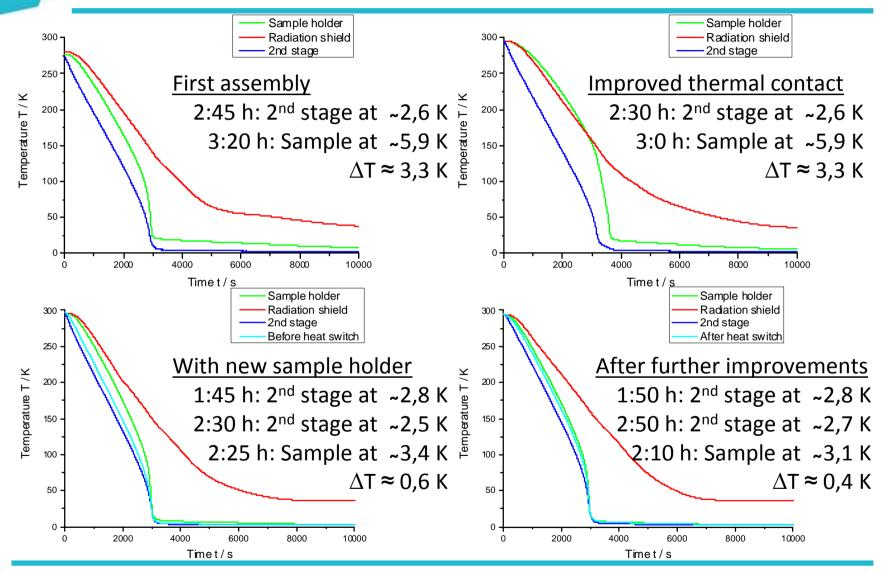
New sample holder



Length = 75 mm

Length = 150 mm

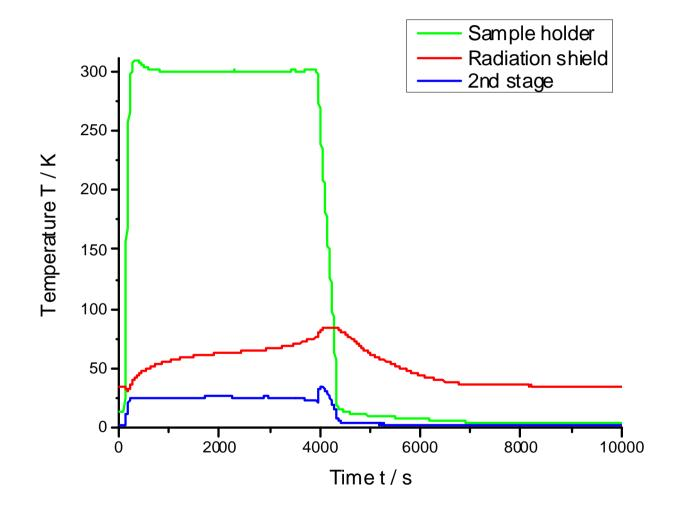
Cooling from room temperature

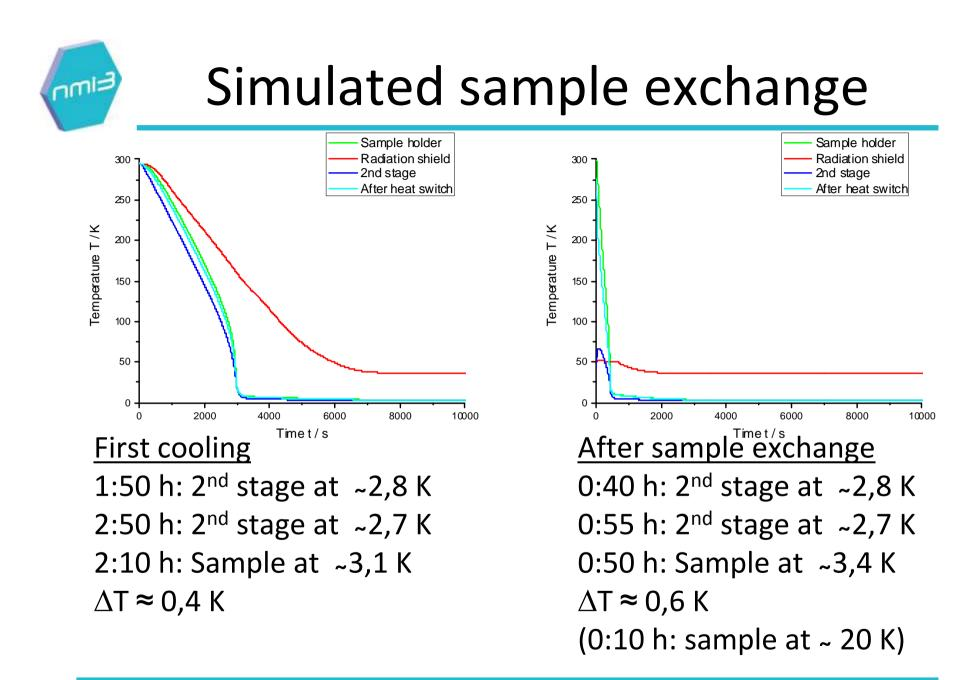


nm13



Simulated sample exchange





Problems/Improvement ideas

- Non-ideal cooling process
 - Better thermal decoupling
 - Thermal connection of the heater cable to $2^{nd}\ stage$
 - Reduction of heat input to sample tube
 - Improvement of the heat flow
 - Polishing of the cone (heat switch)
 - Gilding of the heat switch
- Temperature higher after sample exchange
 - Avoidance of water condensation (heater on radiation shield)




nmið



Further work

- Fine tuning the cooling process
- Optimisation of the sample exchange
- Automated sample exchange
 Standardised sample cans
 Robotic arm
 - Heat switch control





Thank you for your attention



https://en.wikipedia.org/wiki/File:Smiley.svg

15/05/2014